| СНАРТЕ | r <b>5</b>                                    |
|--------|---|
| Elas   | ticity and its Application                    |
| -      | Economics N. Gregory Mankiw                   |
|        | Premium PowerPoint Slides<br>by Ron Cronovich |

# In this chapter, look for the answers to these questions:

- § What is elasticity? What kinds of issues can elasticity help us understand?
- § What is the price elasticity of demand? How is it related to the demand curve? How is it related to revenue & expenditure?
- § What is the price elasticity of supply? How is it related to the supply curve?
- § What are the income and cross-price elasticities of demand?

#### A scenario...

You design websites for local businesses. You charge \$200 per website, and currently sell 12 websites per month.

Your costs are rising (including the opportunity cost of your time), so you consider raising the price to \$250.

The law of demand says that you won't sell as many websites if you raise your price.
How many fewer websites? How much will your revenue fall, or might it increase?

#### **Elasticity**

§ Basic idea:

- § One type of elasticity measures how much demand for your websites will fall if you raise your price.
- § Definition:

**Elasticity** is

ELASTICITY AND ITS APPLICATION

#### **Price Elasticity of Demand**

Price elasticity of demand

§ Price elasticity of demand measures

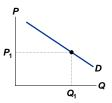
§ Loosely speaking, it measures

ELASTICITY AND ITS APPLICATION

### **Price Elasticity of Demand**

Example:

Price elasticity of demand equals



ELASTICITY AND ITS APPLICATION

#### **Price Elasticity of Demand**

Along a **D** curve, **P** and **Q** move in opposite directions, which would make price elasticity negative.

We will drop the minus sign and report all price elasticities as positive numbers.

ELASTICITY AND ITS APPLICATION

Calculating Percentage Changes

Standard method of computing the percentage (%) change:

end value – start value

start value

Start value

Going from A to B, the % change in P equals (\$250–\$200)/\$200 = 25%

ELASTICITY AND ITS APPLICATION

To computing the percentage (%) change:

end value – start value

start value

Start value

To computing the percentage (%) change:

yet value – start value

start value

Start value

To computing the percentage (%) change:

yet value – start value

start value

To computing the percentage (%) change:

yet value – start value

start value

To computing the percentage (%) change:

yet value – start value

start value

To computing the percentage (%) change:

yet value – start value

start value

To computing the percentage (%) change:

yet value – start value

start value

To computing the percentage (%) change:

yet value – start value

start value

To computing the percentage (%) change:

yet value – start value

start value

To computing the percentage (%) change:

yet value – start value

start value

To computing the percentage (%) change:

yet value – start value

start value

To computing the percentage (%) change:

yet value – start value

start value

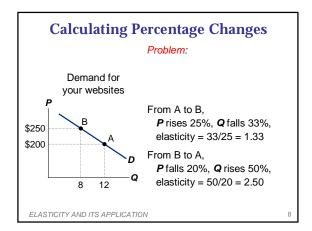
To computing the percentage (%) change:

yet value – start value

yet value – start value

start value – start value

yet value – st



| Calculating Percentage Changes   |  |
|--|--|
| § So, we instead use the midpoint method:  |  |
|  |  |
| § The midpoint is  |  |
|  |  |
| § It doesn't matter which value you use as the<br>"start" and which as the "end" – you get the |  |
| same answer either way!  ELASTICITY AND ITS APPLICATION 9                                      |  |
|  |  |
|  |  |
| Calculating Percentage Changes   |  |
| § Using the midpoint method, the % change in <b>P</b> equals                                   |  |
|  |  |
| § The % change in <b>Q</b> equals  |  |
|  |  |
| § The price elasticity of demand equals  |  |
| ELASTICITY AND ITS APPLICATION 10  |  |
|  |  |
|  |  |
| V  |  |
| ACTIVE LEARNING 1 Calculate an elasticity  |  |
| Use the following information to   |  |
| calculate the price elasticity   |  |
| of demand<br>for hotel rooms:  |  |
| if $P = $70$ , $Q^d = 5000$  |  |
| if $P = $90$ , $Q^d = 3000$  |  |
| 11   |  |

| What determines price elasticity?   |    |
|---|----|
| To learn the determinants of price elasticity, we look at a series of examples.  Each compares two common goods.                          |    |
| In each example:  |    |
| § Suppose the prices of both goods rise by 20%.   |    |
| § The good for which <b>Q</b> <sup>d</sup> falls the most (in percent) has the highest price elasticity of demand. Which good is it? Why? |    |
| § What lesson does the example teach us about th<br>determinants of the price elasticity of demand?                                       | ne |
| ELASTICITY AND ITS APPLICATION  | 13 |
| EXAMPLE 1:  |    |
| Breakfast cereal vs. Sunscreen  |    |
| § The prices of both of these goods rise by 20%.  |    |
| For which good does <b>Q</b> <sup>d</sup> drop the most? Why?   |    |
|   |    |
|   |    |
| § Lesson:   |    |
| 3 2500011   |    |
| ELASTICITY AND ITS APPLICATION  | 14 |
|   |    |
| EXAMPLE 2: "Blue Jeans" vs. "Clothing"  |    |
| § The prices of both goods rise by 20%.   |    |
| For which good does <b>Q</b> <sup>d</sup> drop the most? Why?   |    |
|   |    |
|   |    |
| § Lesson:   |    |
| y Lesson.   |    |
| ELASTICITY AND ITS APPLICATION  | 15 |

|   | EXAMPLE 3:   |    |   |  |  |
|---|--|----|---|--|--|
|   | Insulin vs. Caribbean Cruises  § The prices of both of these goods rise by 20%.                            |    |   |  |  |
|   | For which good does <b>Q</b> <sup>d</sup> drop the most? Why?  |    |   |  |  |
|   |  |    |   |  |  |
|   |  |    |   |  |  |
|   | \$ Leason.   |    |   |  |  |
|   | § Lesson:  |    |   |  |  |
|   | ELASTICITY AND ITS APPLICATION   | 16 |   |  |  |
|   |  |    |   |  |  |
|   |  |    |   |  |  |
| 1 |  |    | 1 |  |  |
|   | EXAMPLE 4:<br>Gasoline in the Short Run vs. Gasoline   |    |   |  |  |
|   | in the Long Run  |    |   |  |  |
|   | § The price of gasoline rises 20%. Does Q <sup>d</sup> drop<br>more in the short run or the long run? Why? |    |   |  |  |
|   | more in the short fair of the long fair? Why:  |    |   |  |  |
|   |  |    |   |  |  |
|   |  |    |   |  |  |
|   |  |    |   |  |  |
|   | § Lesson:  |    |   |  |  |
|   | ELASTICITY AND ITS APPLICATION   | 17 |   |  |  |
|   |  |    |   |  |  |
|   |  |    |   |  |  |
|   |  |    | _ |  |  |
|   | The Determinants of Price Elasticity:  |    |   |  |  |
|   | A Summary  |    |   |  |  |
|   | The price elasticity of demand depends on:   |    |   |  |  |
|   |  |    |   |  |  |
|   |  |    |   |  |  |
|   |  |    |   |  |  |
|   |  |    |   |  |  |
|   |  |    |   |  |  |
|   | 5/ 407/0/7/ 41/0 /70 400/ /047/01/   | 10 |   |  |  |

#### **The Variety of Demand Curves**

- § The price elasticity of demand is closely related to the slope of the demand curve.
- § Rule of thumb:
- § Five different classifications of **D** curves....

ELASTICITY AND ITS APPLICATION

10

20

# "Perfectly inelastic demand" (one extreme case) Price elasticity of demand = % change in Q / % change in P = \_\_\_\_\_ D curve: P / P / D Consumers' price sensitivity:

Elasticity:

ELASTICITY AND ITS APPLICATION

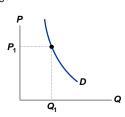
#### "Inelastic demand"

Price elasticity of demand =  $\frac{\% \text{ change in } \mathbf{Q}}{\% \text{ change in } \mathbf{P}} = \frac{}{}$ 

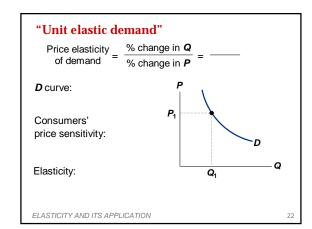
**D** curve:

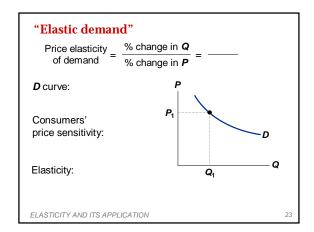
Consumers' price sensitivity:

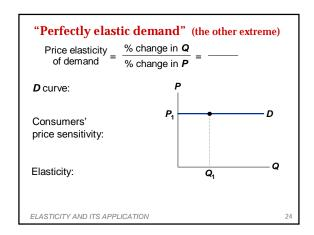
Elasticity:

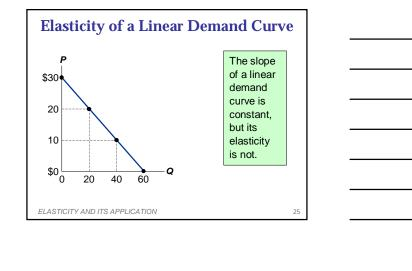


ELASTICITY AND ITS APPLICATION









#### **Price Elasticity and Total Revenue**

\$ Continuing our scenario, if you raise your price from \$200 to \$250, would your revenue rise or fall?

Revenue = P x Q

§ A price increase has two effects on revenue:

§ Which of these two effects is bigger?
It depends on the price elasticity of demand.

ELASTICITY AND ITS APPLICATION

26

#### **Price Elasticity and Total Revenue**

Price elasticity of demand

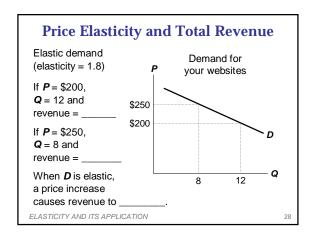
Percentage change in **Q** 

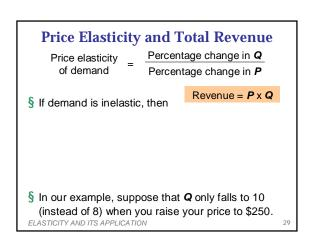
Percentage change in P

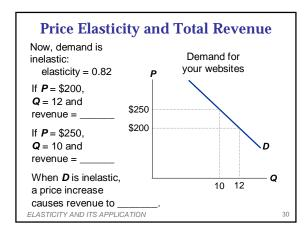
Revenue = P x Q

§ If demand is elastic, then

ELASTICITY AND ITS APPLICATION







#### ACTIVE LEARNING 2

#### Elasticity and expenditure/revenue

- A. Pharmacies raise the price of insulin by 10%. Does total expenditure on insulin rise or fall?
- **B.** As a result of a fare war, the price of a luxury cruise falls 20%.
  - Does luxury cruise companies' total revenue rise or fall?

31

#### ACTIVE LEARNING 2

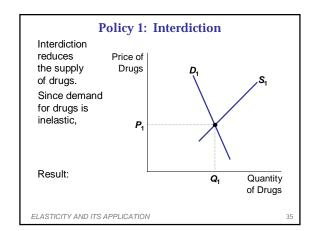
#### **Answers**

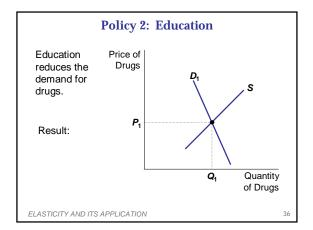
32

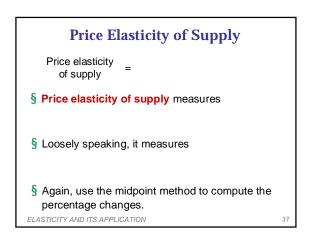
# APPLICATION: Does Drug Interdiction Increase or Decrease Drug-Related Crime?

- § One side effect of illegal drug use is crime: Users often turn to crime to finance their habit.
- § We examine two policies designed to reduce illegal drug use and see what effects they have on drug-related crime.
- § For simplicity, we assume the total dollar value of drug-related crime equals total expenditure on drugs.
- § Demand for illegal drugs is inelastic, due to addiction issues.

ELASTICITY AND ITS APPLICATION



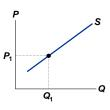




#### **Price Elasticity of Supply**

Example:

Price
elasticity
of supply
equals



ELASTICITY AND ITS APPLICATION

#### The Variety of Supply Curves

- § The slope of the supply curve is closely related to price elasticity of supply.
- § Rule of thumb:
- § Five different classifications....

ELASTICITY AND ITS APPLICATION

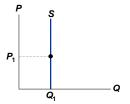
39

#### "Perfectly inelastic" (one extreme)

Price elasticity of supply =  $\frac{\% \text{ change in } \mathbf{Q}}{\% \text{ change in } \mathbf{P}} = \frac{}{}$ 

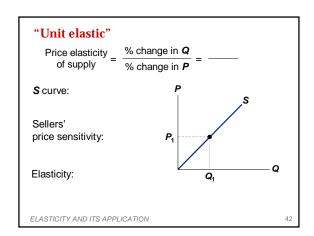
S curve:

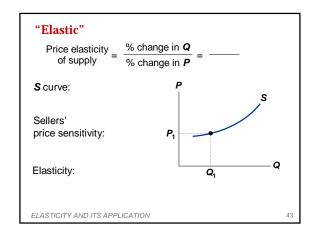
Sellers' price sensitivity:



Elasticity:

ELASTICITY AND ITS APPLICATION





## 

|   | The | <b>Determinants</b> | of Supply | <b>Elasticity</b> |
|---|-----|---------------------|-----------|-------------------|
| δ |     |                     |           |                   |

- § Example: Supply of beachfront property is harder to vary and thus less elastic than supply of new cars.
- § For many goods, price elasticity of supply is \_\_\_\_\_ in the long run than in the short run, because firms can build new factories, or new firms may be able to enter the market.

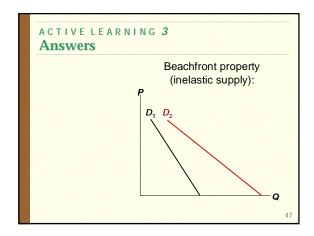
ELASTICITY AND ITS APPLICATION

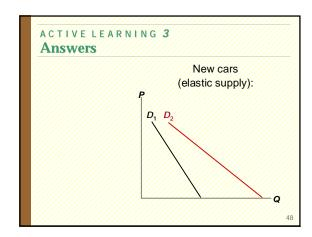
45

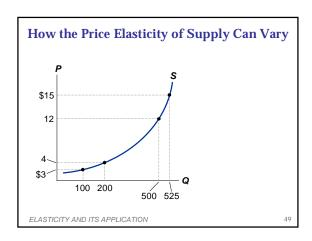
#### ACTIVE LEARNING 3

#### Elasticity and changes in equilibrium

- § The supply of beachfront property is inelastic. The supply of new cars is elastic.
- § Suppose population growth causes demand for both goods to double (at each price, **Q**<sup>d</sup> doubles).
- § For which product will P change the most?
- § For which product will **Q** change the most?







| Other Elasticities   |    |
|--|----|
| § Income elasticity of demand: measures  |    |
| 3 moonto classicity of actualia. Modelito  |    |
| Income elasticity = of demand =  |    |
| § Recall from Chapter 4: An increase in income causes an increase in demand for a <i>normal</i> good   |    |
| § Hence, for normal goods, income elasticity   |    |
| § For inferior goods, income elasticity  |    |
| ELASTICITY AND ITS APPLICATION   | 50 |
|  |    |
|  |    |
|  |    |
|  |    |
| Other Elasticities   |    |
| Other Elasticities  § Cross-price elasticity of demand: measures   |    |
| § Cross-price elasticity of demand:  |    |
| § Cross-price elasticity of demand: measures  Cross-price elast  |    |
| § Cross-price elasticity of demand:<br>measures  |    |
| <ul> <li>\$ Cross-price elasticity of demand: measures</li> <li>Cross-price elast. of demand =</li> <li>\$ For substitutes, cross-price elasticity</li> </ul>  |    |
| § Cross-price elasticity of demand: measures  Cross-price elast. of demand =   |    |
| <ul> <li>§ Cross-price elasticity of demand: measures</li> <li>Cross-price elast. of demand</li> <li>§ For substitutes, cross-price elasticity (e.g., an increase in price of beef causes an increase in demand for chicken)</li> <li>§ For complements, cross-price elasticity</li> </ul> |    |
| <ul> <li>\$ Cross-price elasticity of demand: measures</li> <li>Cross-price elast. of demand =</li> <li>\$ For substitutes, cross-price elasticity (e.g., an increase in price of beef causes an increase in demand for chicken)</li> </ul>  |    |